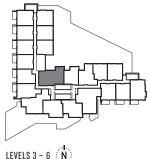
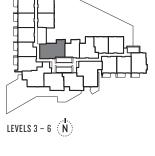


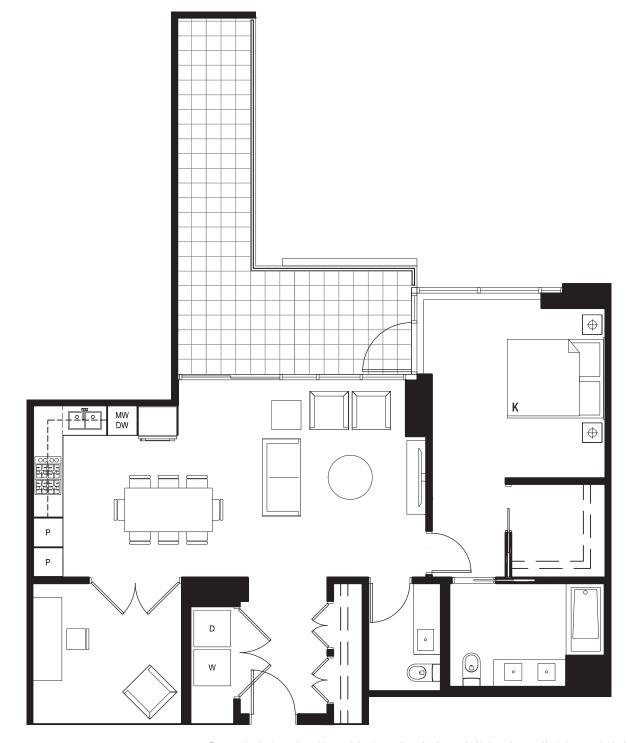
•••••

1 BEDROOM + DEN 1012 SQ FT **EAST VIEWS** 







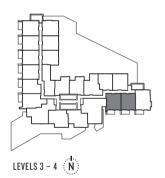


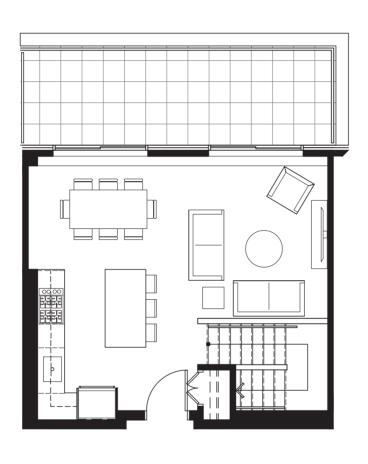


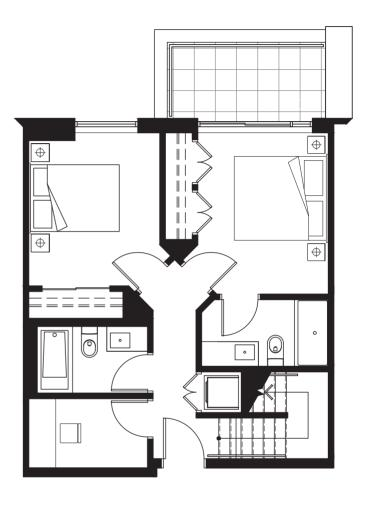
# SUITE PD-A

2 BEDROOM + DEN 1080 SQ FT - 1108 SQ FT COURTYARD VIEWS

.....







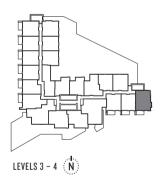


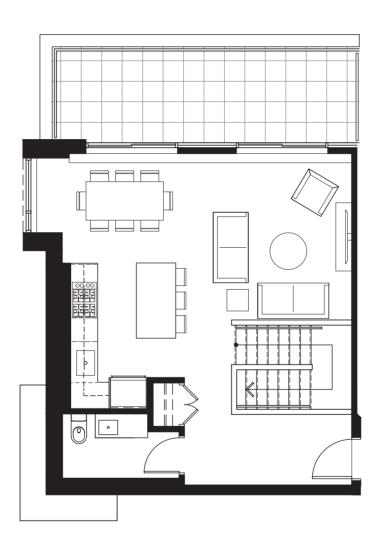


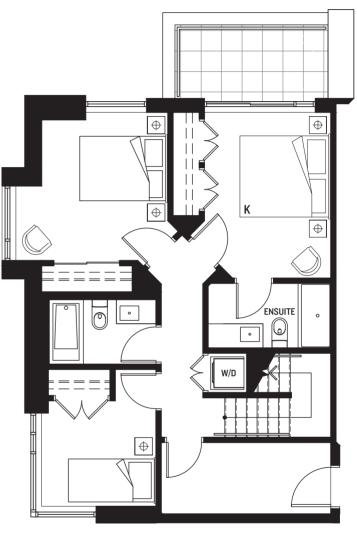
# SUITE PD-B

3 BEDROOM 1419 SQ FT COURTYARD VIEW

.....









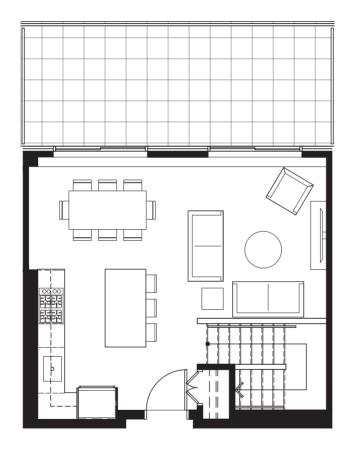


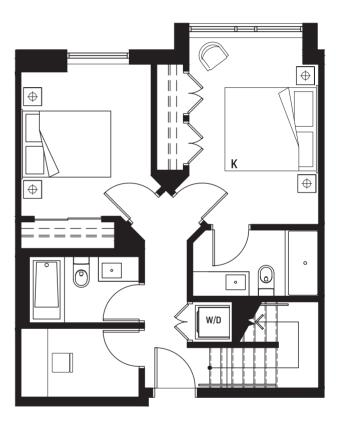
# SUITE PD-C

2 BEDROOM + DEN
III6 SQ FT - II37 SQ FT
PARK AND
COURTYARD VIEWS

•••••









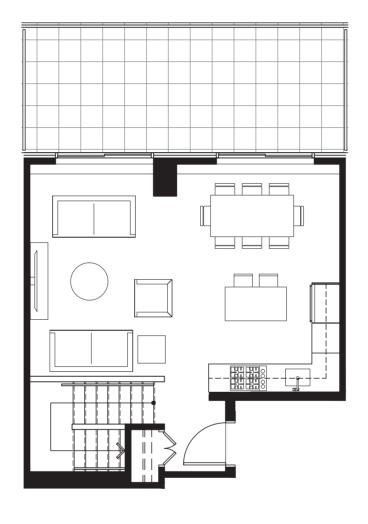


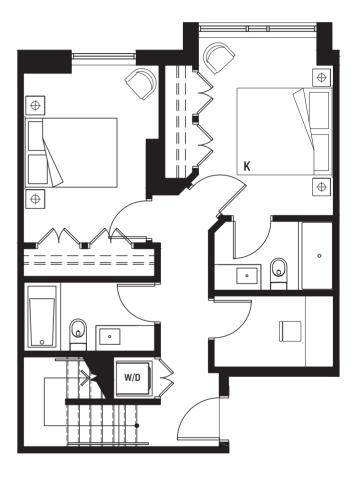
# SUITE PD-D

2 BEDROOM + DEN 1173 SQ FT PARK VIEW



.....



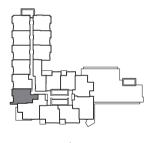






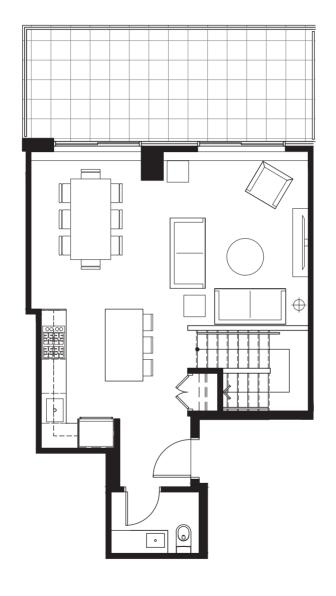
# SUITE PD-E

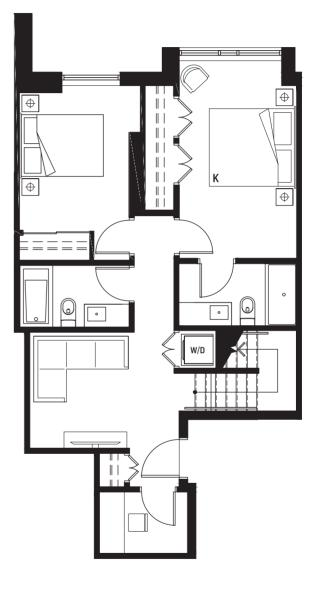
2 BEDROOM + DEN 1382 SQ FT PARK VIEW



.....

LEVELS 5 - 6 (N)



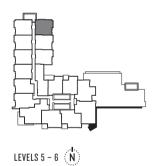




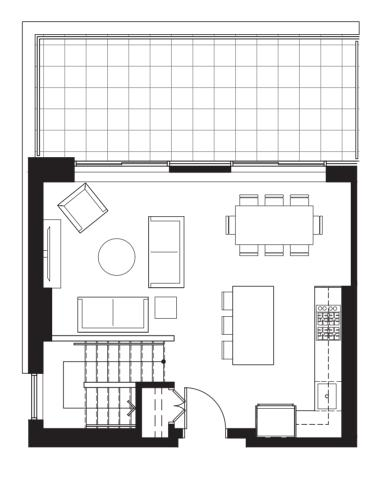


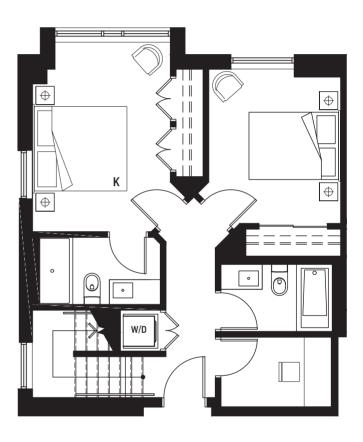
# SUITE PD-F

2 BEDROOM + DEN 1144 SQ FT COURTYARD VIEW



.....





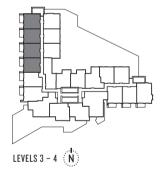


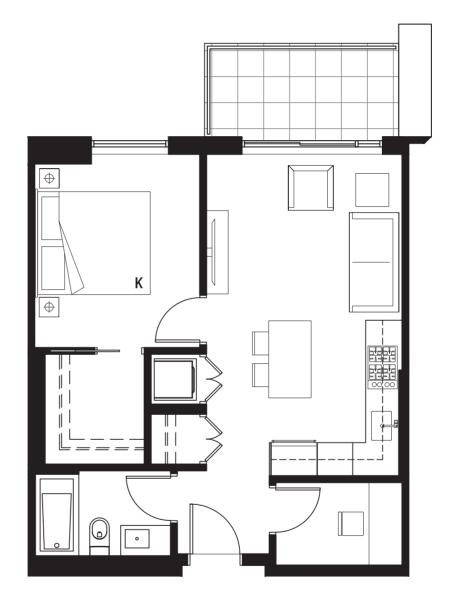


# SUITE PS-A

1 BEDROOM + DEN 602 SQ FT - 626 SQ FT PARK VIEWS

.....



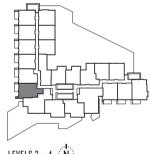


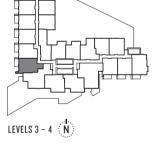




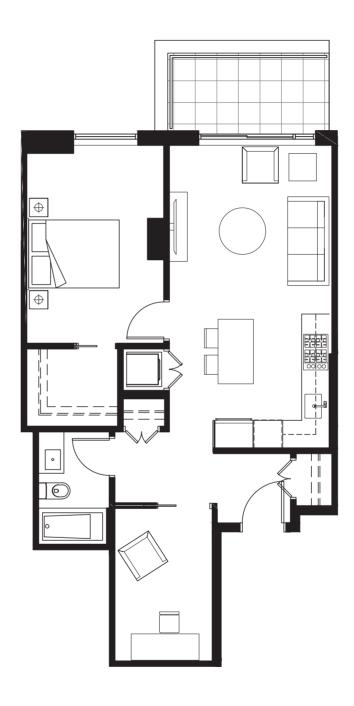
I BEDROOM + DEN 769 SQ FT PARK VIEW

•••••





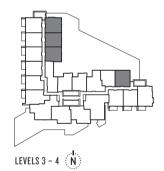


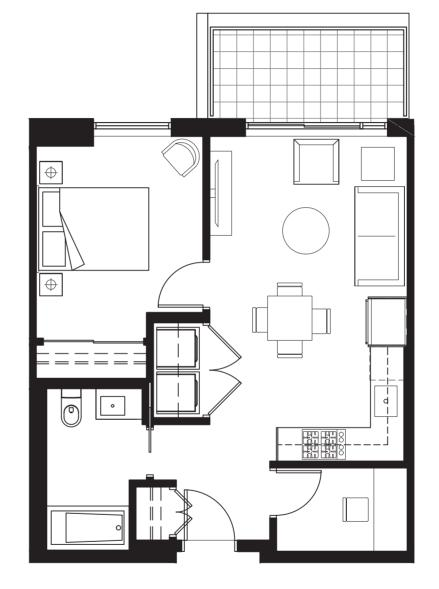




1 BEDROOM + DEN 602 - 633 SQ FT COURTYARD VIEWS

.....



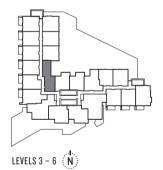




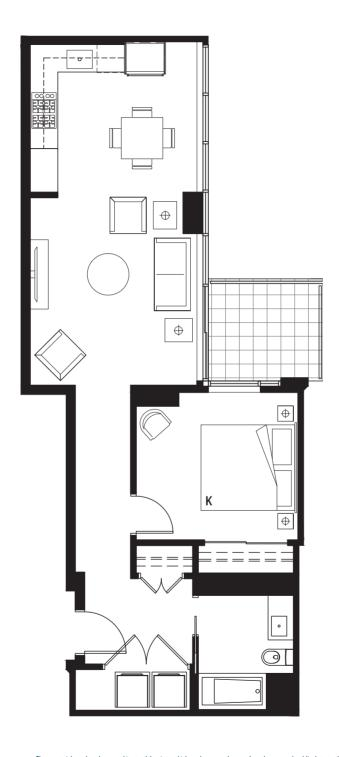


•••••

I BEDROOM 759 SQ FT COURTYARD VIEW



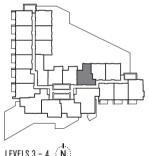


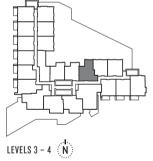


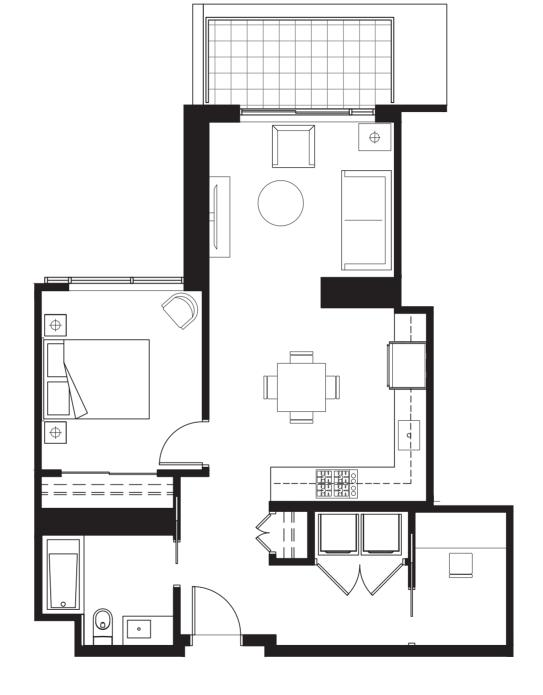


I BEDROOM + DEN 771 SQ FT **COURTYARD VIEW** 

.....





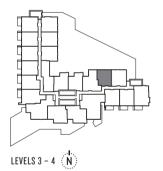


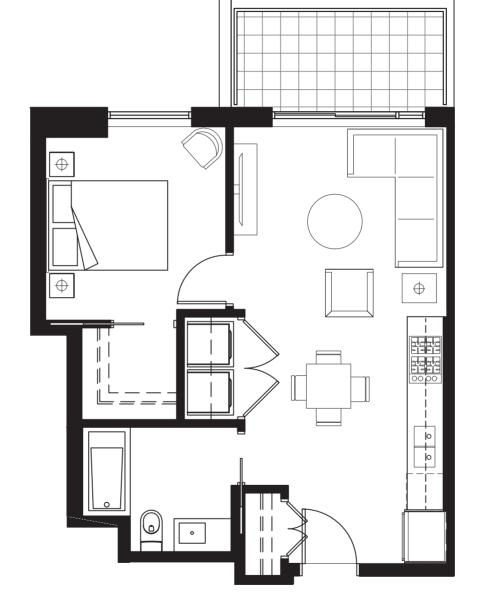




I BEDROOM 565 SQ FT COURTYARD VIEW

.....









# SUITE SP-A

.....

3 BEDROOM 1328 SQ FT NORTHWEST VIEWS









# SUITE SP-B

2 BEDROOM + DEN 1367 SQ FT SOUTHWEST VIEWS

.....







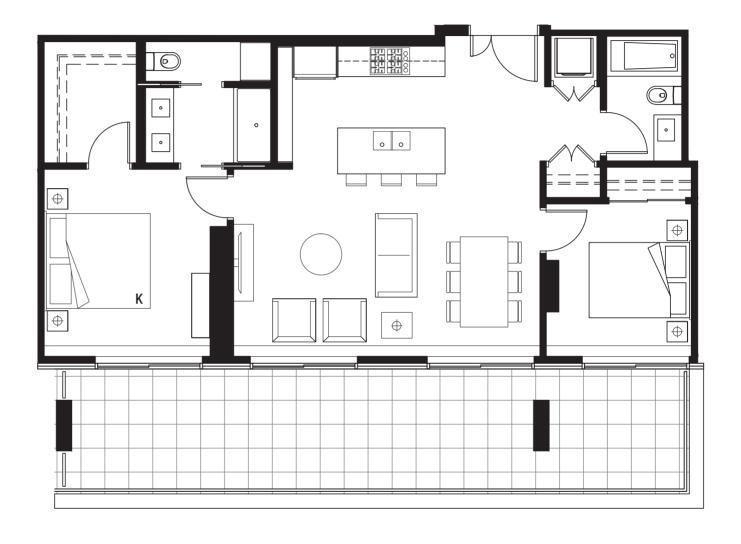


# SUITE SP-C

.....

2 BEDROOM 942 SQ FT SOUTH VIEWS









# SUITE SP-D

2 BEDROOM + DEN 1517 SQ FT SOUTH AND EAST VIEWS

.....









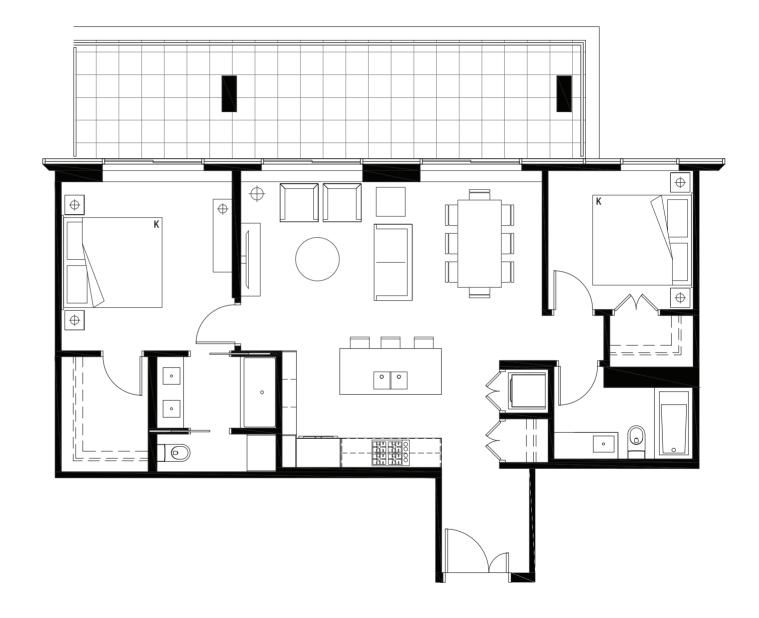
# SUITE SP-E

•••••

.....

2 BEDROOM 1011 SQ FT NORTH VIEWS









# SUITE T-A

•••••

.....

3 BEDROOM + DEN 1291 SQ FT NORTHWEST VIEWS



LEVELS 15 - 26 (N)







#### SUITE T-BI

•••••

.....

3 BEDROOM 1214 SQ FT SOUTHWEST VIEWS



LEVELS 15 - 26 (N)







# SUITE T-B2

2 BEDROOM + DEN 1156 SQ FT **SOUTHWEST VIEWS** 

.....



LEVELS 7 - 14 (N)





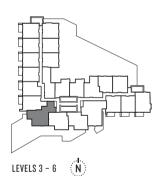




# SUITE T-B3

2 BEDROOM + DEN 1058 SQ FT SOUTHWEST VIEWS

.....









# SUITE T-C

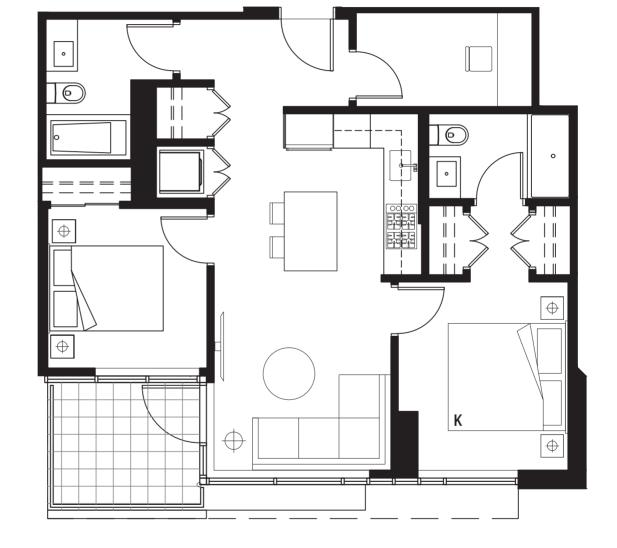
•••••

.....

2 BEDROOM + DEN 800 SQ FT SOUTH VIEWS



LEVELS 3 - 26 (N)







# **SUITE** T-D

•••••

•••••

2 BEDROOM 766 SQ FT SOUTH VIEWS











# **SUITE** T-E

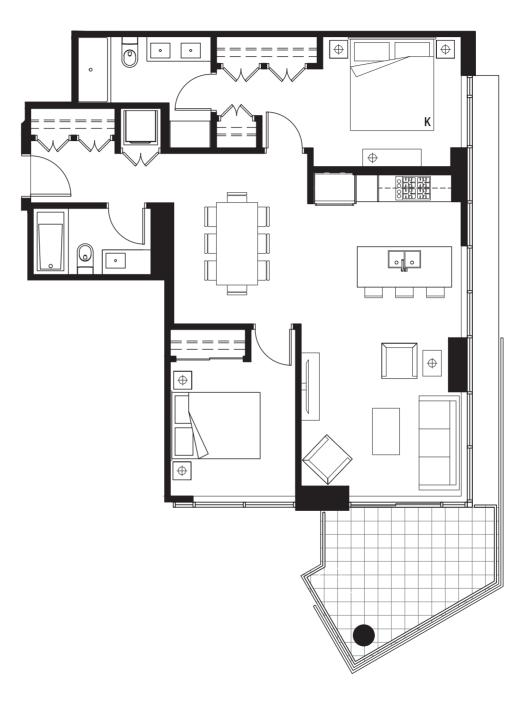
•••••

.....

2 BEDROOM 1000 SQ FT SOUTHEAST VIEWS







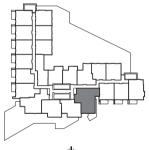


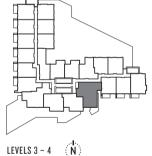


# SUITE T-E2

2 BEDROOM + DEN 1229 SQ FT SOUTHEAST VIEWS

.....











# SUITE T-F

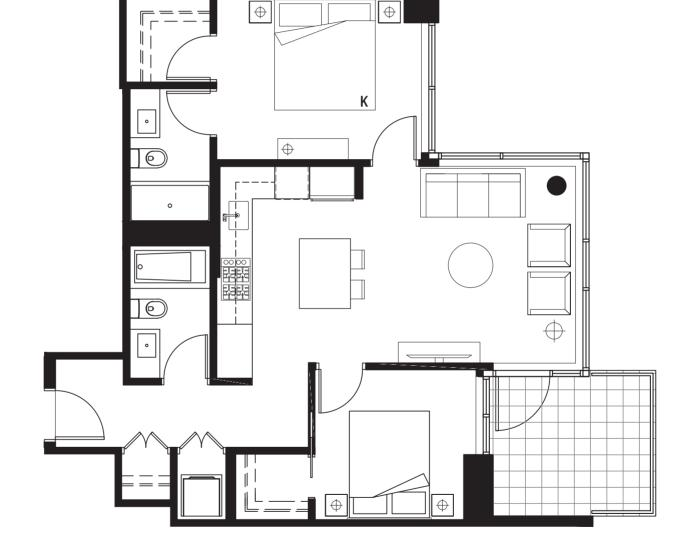
.....

.....

2 BEDROOM 843 SQ FT NORTHEAST VIEWS



LEVELS 5 - 26 (N)







# **SUITE** T-G

I BEDROOM + DEN 598 SQ FT - 603 SQ FT **NORTH VIEWS** 

.....

•••••









# **SUITE** T-H

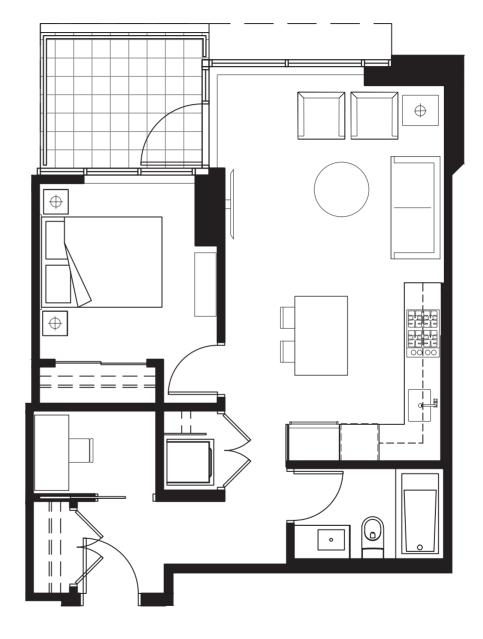
I BEDROOM + DEN 603 SQ FT - 605 SQ FT **NORTH VIEWS** 

.....

•••••











# SUITE TH-A

2 BEDROOM + DEN + MEDIA ROOM 1577 SQ FT PARK VIEW

.....









LEVEL 1 LEVEL 2



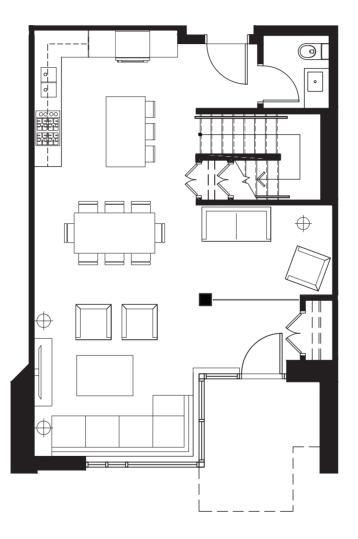


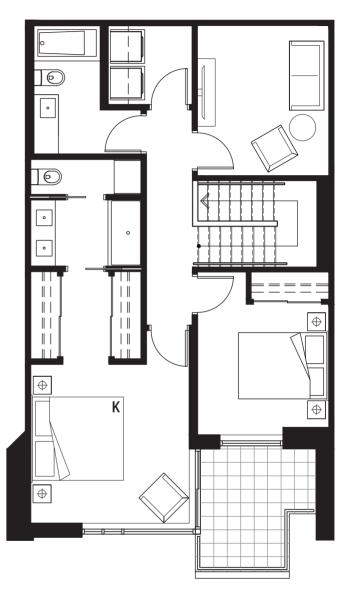
# SUITE TH-B

2 BEDROOM + DEN + MEDIA ROOM 1519 SQ FT - 1540 SQ FT PARK AND COURTYARD VIEWS



.....



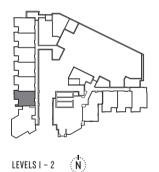




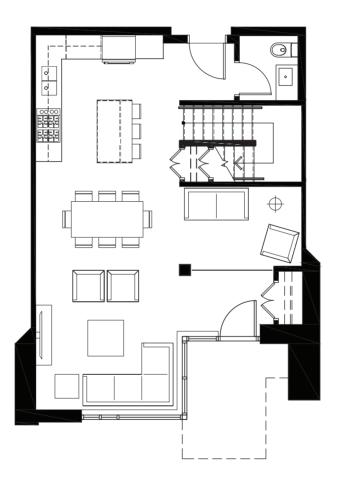


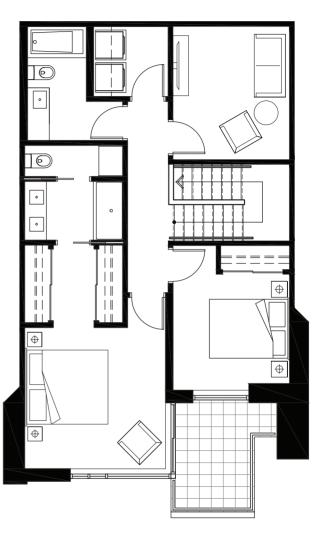
#### SUITE TH-B2

2 BEDROOM + DEN + MEDIA ROOM 1570 SQ FT PARK VIEW



.....









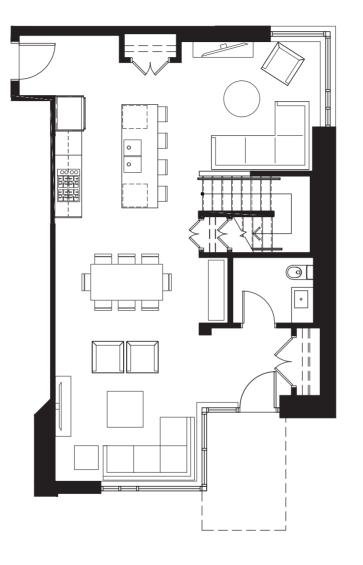
# SUITE TH-C

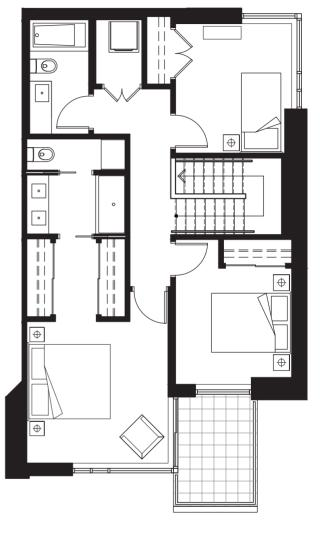
3 BEDROOM 1724 SQ FT COURTYARD VIEW



.....

LEVELS I - 2









#### SUITE T-I

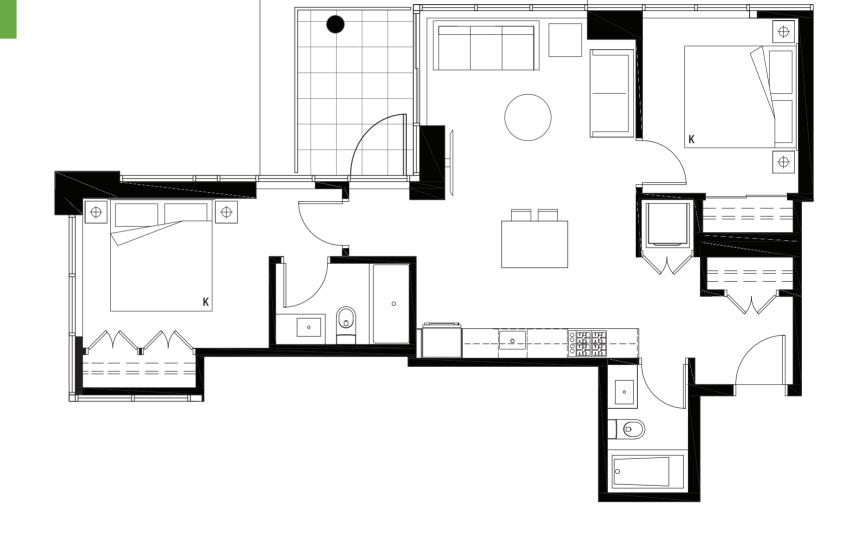
•••••

.....

2 BEDROOM 841 SQ FT NORTHWEST VIEWS



LEVELS 7 - 14 (N)







# SUITE T-J

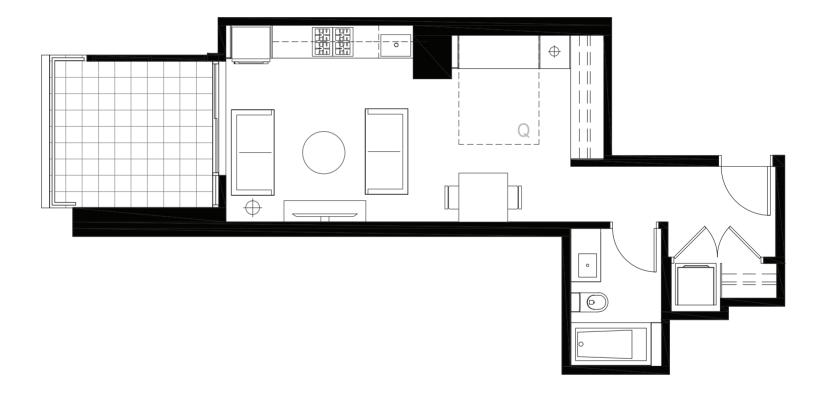
.....

.....

STUDIO 450 SQ FT WEST VIEWS



LEVELS 7 - 14 (N)







#### SUITE PS-B

I BEDROOM + DEN 635 SQ FT WEST VIEWS

•••••

